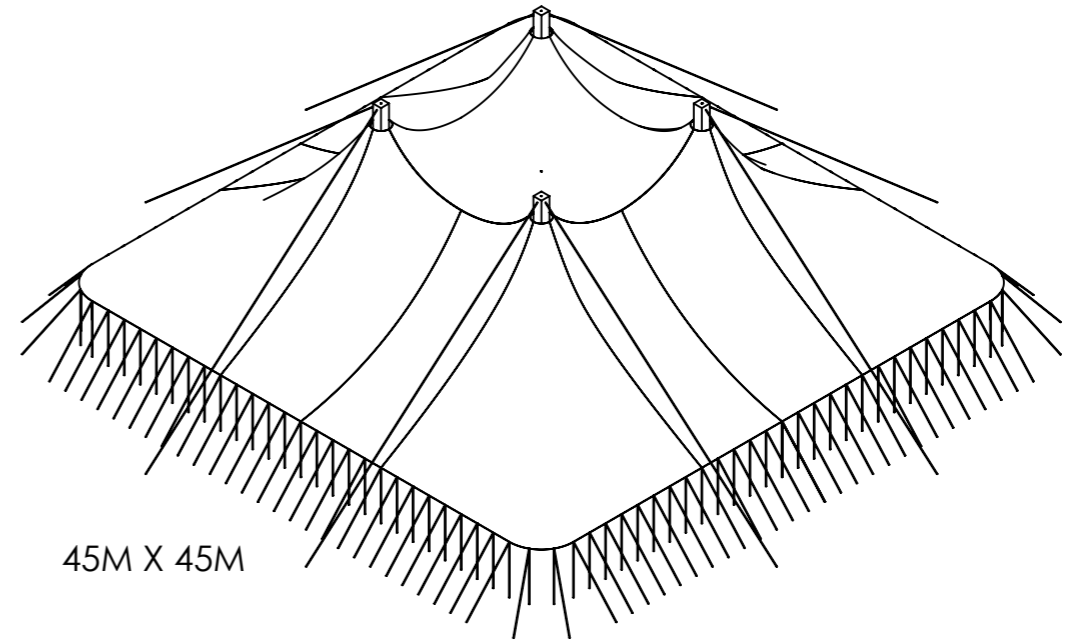
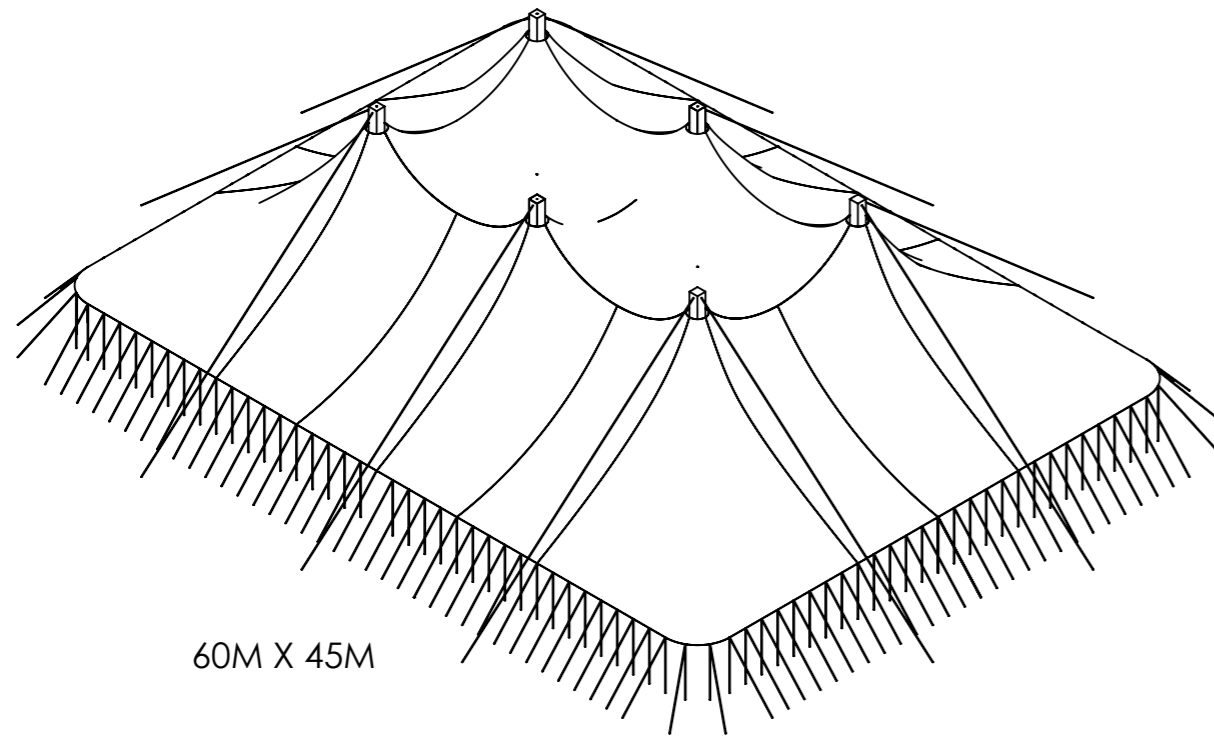


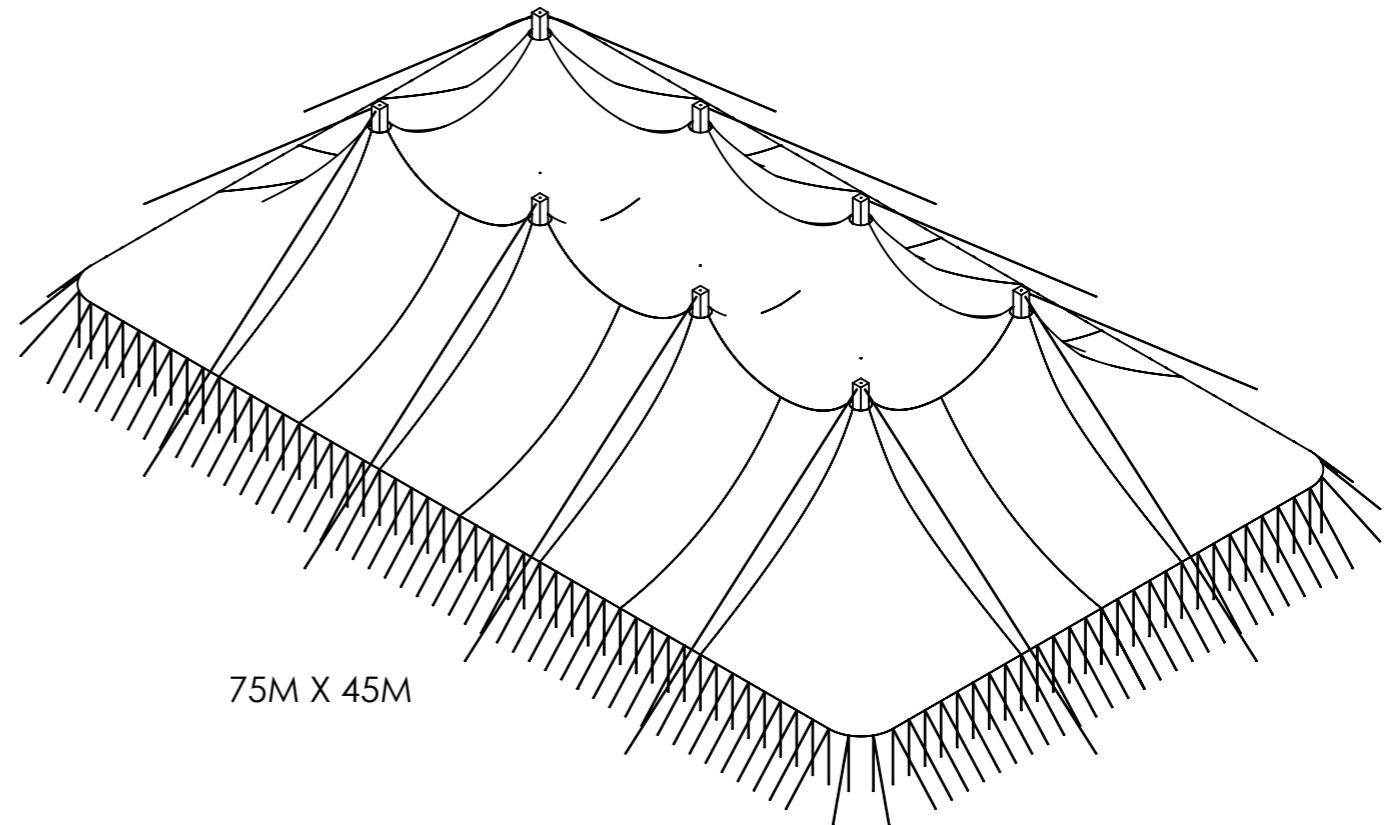
45M X 30M



45M X 45M



60M X 45M



75M X 45M

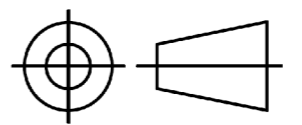
ISSUE 1 FOR REVIEW	ISSUE	ISSUE	ISSUE
DATE 25/04/2013	DATE	DATE	DATE
NAME NM	NAME	NAME	NAME
CHECKED TDJ	CHECKED	CHECKED	CHECKED

GENERAL NOTES AND TOLERANCES
 UNLESS OTHERWISE SPECIFIED:
 DIMENSIONS ARE IN MILLIMETERS
 SURFACE FINISH: Ra=0.8
 TOLERANCES:
 LINEAR: ±0.2
 ANGULAR: ±1°
 DEBUR AND
 BREAK SHARP
 EDGES
 DO NOT SCALE DRAWING

DRAWING STATUS:		
	NAME	DATE
DRAWN	NM	25/04/2013
CHECKED	TDJ	25/04/2013

This drawing document is the property of Jensen Consulting Limited. It must not be copied, loaned or reproduced in any way, in part or whole without prior written consent.
 © 2012 All rights reserved.

 Jensen Consulting
 7 Paynes Park, Hitchin
 Herts, SG5 1EH
 Tel: 01462 429707
 info@jensen-consulting.co.uk
 www.jensen-consulting.co.uk


 THIRD ANGLE PROJECTION
 MATERIAL:

USED ON ASSEMBLY NUMBER:
 TITLE:
MT45 TENT CONFIGURATIONS
 DWG NO.
455-PRT-000-B
 SCALE: 1:500
 SIZE: A3
 SHEET 1 OF 1